DURANGO

Fulltime Luxury Fifth Wheels



CONSTRUCTION FEATURES

- 101" Wide Body Construction
- 6-Sided 100% Aluminum Frame
- Extra-Reinforced Heavy-Duty Front Fiberglass Cap
- Radius Front Cap (for maximum turning radius on short bed trucks)
- 2" x 3" Welded Aluminum Fore & Aft Floor Joists
- 2" x 2" Welded Aluminum Sidewall Framing
- 5" Welded Aluminum Roof Trusses
- Lippert[®] Hydraulic Slide System w/ Selector Valves
 Steel Powder Coated I-Beam w/Drop-
- Steel Powder Coaled Poeant w/Diop-Frame Pass-Thru Storage (160 CU FT)
 Lamilux[®] High-Gloss Ivory-Colored
- Lamilux[®] High-Gloss Ivory-Colored Fiberglass
- All Weather Insulation PKG (roof, floor, ceiling, endcaps & tanks to R-38)
- R-11 2" Sidewalls (w/EGS metal backing strips to hold all int. cabinets)
- One-Piece ABS Slideroom Bottoms; Slideroom Floors Insulated to R-24
- Walk-On Superflex® TPO Roof Membrane
- 45 Degree Aluminum Roof Edge & Fully-Vented Attic System
- Additional Outside Frame-to-Wall Floor Insulation
- 3/8" Roof Decking
- 5/8" Tongue & Groove, Screwed & Glued Plywood Floor Decking
- Full Drop-Frame Aluminum Skirt on Doorside
- Pex[®] In-Floor Heated Waterlines & Kitchen Gray Pipes (all waterlines & drainlines are located above all insulation)
- Fully Heated & Enclosed Underbelly
- Double Insulated & Heated Holding Tanks (R-38 above & below tanks)

EXTERIOR FEATURES

 7,000 LB Dexter[®] Axles w/Auto Adjusting Brakes & Height Adjusting Hangers • 8-Lug Heavy-Duty Aluminum Rims w/16" E-Range Radial Tires

Driftwood

- EZ Flex[®] Rubberized Suspension
- 4-Step Entry Step w/LED Light
- Roto-Flex[®] Hitch Pin
- 100% Exterior LED Running Lights & Taillights
- Carefree[®] Electric Awning w/LED Awning Lightbar (& illuminated reminder switch)
- Touch Remote for Slides, Awnings, Exterior Lighting & Leveling
- Propane Bottles on same Side of Coach for Easy Access
- Sealed Battery Storage Compartment on Side of Coach (no battery boxes required)
- Dual Front Baggage Doors
- Side Slam Baggage Doors w/Gas Shock Lifts & Dual Locks
- 50 AMP Service w/Marine Power Cord
- Painted Front Cap w/LED Accent Lights
- Frameless Windows Throughout
- 15,000 BTU Ducted Roof AC w/Pre-Wire for Optional Ducted 13,500 BTU Bedroom AC
- 3" x 14" In-Floor Straight Line Heating System w/35,000 BTU Furnace
- 12 GAL Gas/Electric Hot Water Heater
- Dual-Function LED Entry Door Bug & Floodlight
- LED Docking Light & Sewer Hookup Light
- Swing-Away Assist Grab Handle
- Underneath Spare Tire w/Hoist & Roof Ladder
- Deluxe Heated Water Convenience Center (incl. black tank flush, power fresh tank water fill, winterizing system, outside shower & dry camping water siphon system)
- Fully-Finished, Heated & Sealed Basement Storage Compartment
- Camp Table & Patio Chairs Storage Compartment
- Heated & Enclosed Dump Valves

- Battery Disconnect
- Outside Speakers & Pre-Wire for Exterior TV
- Satellite Pre-Wire (roof & ground)

EXTERIOR OPTIONS

- 6-Point Hydraulic Auto Leveling System
- 2nd Lighted Power Awning on Door Side Slideroom (N/A 355, 372, 380, 381)
- Slideout Awning PKG (N/A if 2nd awning is optioned)
- Tailgate Storage System w/Bike Rack
- Dual-Pane Frameless Windows
- Generator Prep & OPT Onan[®] 5500 LP Generator
- 13,500 BTU Low-Profile Ducted Bedroom AC

LIVING ROOM/KITCHEN FEATURES

- Solid Surface Countertops w/Sink Covers w/Large Handholds
- Large Residential Stainless Steel Sinks
- Pullout High Arching Faucet
- Residential Size Pullout Trashcan in Kitchen
- Pullout Spice Rack (most models)
- Dual Pullout Pots & Pans Drawers under Refrigerator & Stove
- Built-In Silverware Drawer
- Storage Shelf under Kitchen Sink
- Adjustable Pantry Shelves (N/A 372, 380)
- All Kitchen OH Cabinets have Shelf & Extra-Tall Slide Lips
- Heavy-Duty 100 LB Drawer Glides on Every Drawer
- Baltic Birch Drawer Boxes
- LED-Lighted Kitchen Cabinet Toe Kicks
- Flush-Mounted Glass Folding Stove Cover
 U.S. Made Large Dining Table w/
- U.S. Made Large Dining Table W/ Removable Leaf & 2 Heavy-Duty Storage Seat Chairs & 2 Folding Chairs
- Kitchen Window (most models)



Heavy-Duty 100 LB Drawer Glides on

· Pocket Door from Hall to Bath (most

Power Vent Fans w/Power Switch in

XL Deep Bedroom Walk-In Closet

32" HD Flat Panel Bedroom TV &

72" x 80" King-Size Cotton Cloud[®]

BATHROOM/BEDROOM OPTIONS

60" x 80" Queen-Size Cotton Cloud®

Memory Foam Mattress w/Gel Top

2-Year Limited Warranty (see flyer)

Lightest high-profile, wide body, luxury

· K-Z has received the Dealer Satisfaction

manufacturing experience, coupled with

its predominant Amish workforce, heritage

and commitment to superb quality, allow

us to produce the lowest-priced luxury

• K-Z's 43 years of stable, dedicated

fifth wheels in the industry (average weight

· Luxurious Bedspread & Pillow Shams

Memory Foam Mattress w/Gel Top (N/A

Dual Washer & Dryer Prep

XL Under-Bed Storage

Bedroom Speakers

(std. 355, 359, 382)

BONUS FEATURES

is 11,500 LBS)

Index Award 14 Years

fifth wheel available.

355, 359, 382)

• Extra-Wide Bed & Bath Hallway

Multiple Bath Towel Bars

XL Bath Linen Closet

all Drawers

models)

all Baths

(most models)

- Hidden Cabinet Door Hinges
- 5" Stainless Steel Cabinet Hardware
- · Nightshades Throughout
- 3/8" Re-Bond Carpet Pad w/22 OZ Residential Carpet
- 30" Microwave above Range
- XL Light & Ceiling Fan Switches
- Faux Vinyl Soft Touch Ceiling
- Maxair[®] Kitchen Fan w/Wall Controls
- Maxxair[®] Fan in Second Bath (366 & 372)
- XL Ceiling Crown Molding
- All LED Ceiling & Cabinet Lights w/Multiple
 On/Off Switches
- 39" 50" HD LED TV on Swing Arm w/ built-in storage behind TV (most models)
- 12V Entertainment System (DVD/Radio) w/Bluetooth, 4 Living Room Speakers
- Dual Residential Swivel Rocker Recliners
- Deluxe Hide-a-Bed Sofa in Living Room w/Throw Pillows

LIVING ROOM/KITCHEN OPTIONS

Theater Seat IPO Dual Recliners

Refrigerator (12 CU FT for 372)

• Maxxair[®] Bath & Bedroom Fan

BATHROOM/BEDROOM FEATURES

Built-In Seat & Glass Doors

Porcelain Foot-Flush Toilet

w/Multiple Switches

• All LED Lights in Bed & Bath

• 48" One-Piece Fiberglass Shower Stall w/

XL Solid Surface Bath Vanity w/Stainless

w/Wall Controls

• Fireplace w/Remote

Shower Skylight

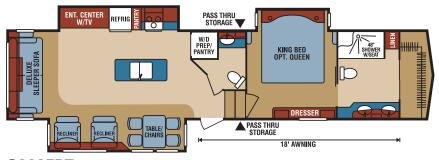
Steel Sink

· Central Vacuum System

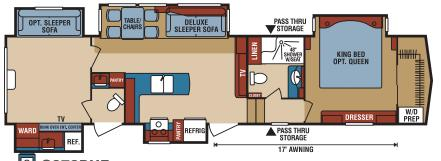
Booth Dinette IPO Free-Standing Table & 4 Chairs (N/A 381)
18 CU FT 120V Residential Refrigerator w/1000W Inverter or 18 CU FT 4-Door RV



G355RLT UVW 10,900 • Dry Hitch Wt. 2,290 • NCC 2,900 • GVWR 13,800 • Length 35' 6"



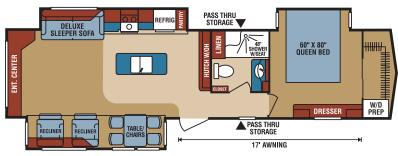
G366FBT UVW 11,470 • Dry Hitch Wt. 2,240 • NCC 3,030 • GVWR 14,500 • Length 39' 6"



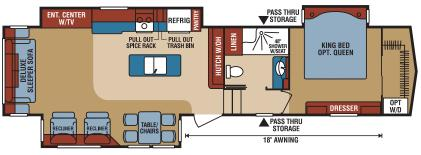
G372BHF UVW 12,804 • Dry Hitch Wt. 2,250 • NCC 2,191 • GVWR 14,995 • Length 40' 5"



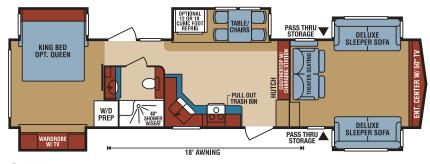
G381REF UVW 12,120 • Dry Hitch Wt. 2,250 • NCC 2,875 • GVWR 14,995 • Length 40' 6"



G359RET UVW 10,640 • Dry Hitch Wt. 2,190 • NCC 2,960 • GVWR 13,600 • Length 35' 10"



G370RLT UVW 11,686 • Dry Hitch Wt. 2,250 • NCC 2,814 • GVWR 14,500 • Length 39' 6"



G380FLF UVW 12,120 • Dry Hitch Wt. 2,250 • NCC 2,875 • GVWR 14,995 • Length 40' 6"

NOTE: UVW (Unloaded Vehicle Weight) and Dry Hitch Weight reflect the rolling average unit weight for each model. Your trailer weight will vary according to optional equipment.



985 N 900 W • Shipshewana, IN 46565 E-mail kz@kz-rv.com • **www.kz-rv.com**

Due to continual research and advances, manufacturer reserves the right to change specifications, design, price and equipment without notice, and assumes no responsibility for any error in this literature. Some items shown are not included as standard or optional equipment.
©2015KZ | 9/10/15 | 10M